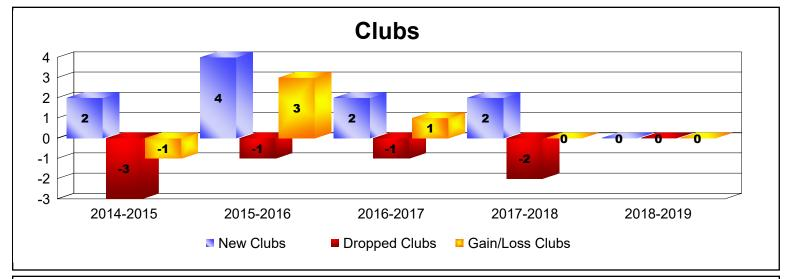
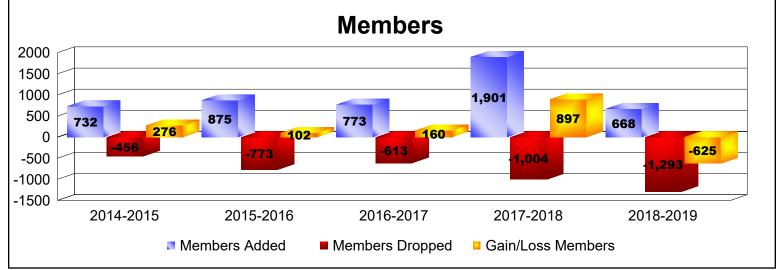
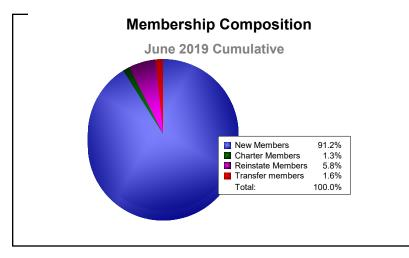
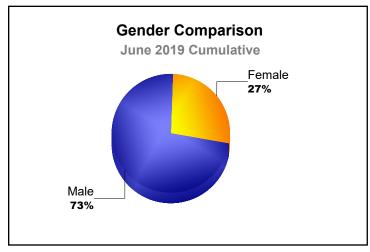
District 300C3 As of June 2019 Cumulative

| Year | New Clubs | Dropped Clubs | Gain/ Loss Clubs | New Members | Charter Members | Reinstate Members | Transfer Members | Total Member Added | Total Members Dropped | Gain/ Loss Members |
|-----------|--------------|------------------|------------------------|----------------|--------------------|----------------------|---------------------|--------------------------|-----------------------------|--------------------------|
| 2014-2015 | 2 | -3 | -1 | 625 | 74 | 24 | 9 | 732 | -456 | 276 |
| 2015-2016 | 4 | -1 | 3 | 660 | 145 | 45 | 25 | 875 | -773 | 102 |
| 2016-2017 | 2 | -1 | 1 | 632 | 95 | 30 | 16 | 773 | -613 | 160 |
| 2017-2018 | 2 | -2 | 0 | 1741 | 106 | 35 | 19 | 1901 | -1004 | 897 |
| 2018-2019 | 0 | 0 | 0 | 609 | 9 | 39 | 11 | 668 | -1293 | -625 |
| Average | 2 | -1 | 1 | 853 | 86 | 35 | 16 | 990 | -828 | 162 |









MBR0065 Page 1 of 1 10/23/2019 1:29:18PM